ANNUAL RESULTS 2023

22.04.2024



AGENDA

Main events and KPI Ethias identity and ESG strategy Financial performance IFRS Financial performance BGAAP Solvency II Investment portfolio and Life reserves Rating Appendix

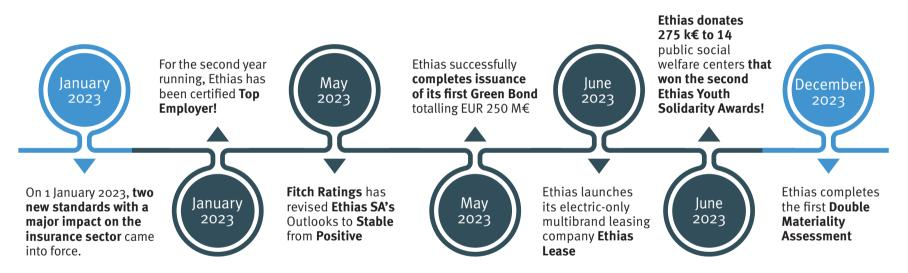


Main events and KPI*

*2022 IFRS figures restated to meet the new IFRS 9 & 17 standards applicable from 2023



KEY EVENTS





FINANCIAL RESULTS

IFRS result

Net group result (part of the group) 346 M€ (vs 4 M€ in 2022)

Solvency

190% after deduction of a prorata of 110 M€ provisional dividend (vs 170% at end 2022)

IFRS group economic value 2,896 M€ (vs 2,562 M€ at end 2022)

Total balance sheet

19,340 M€ (vs 18,303 M€ at end 2022)



PERFORMANCE NON-LIFE



ethias

PERFORMANCE LIFE

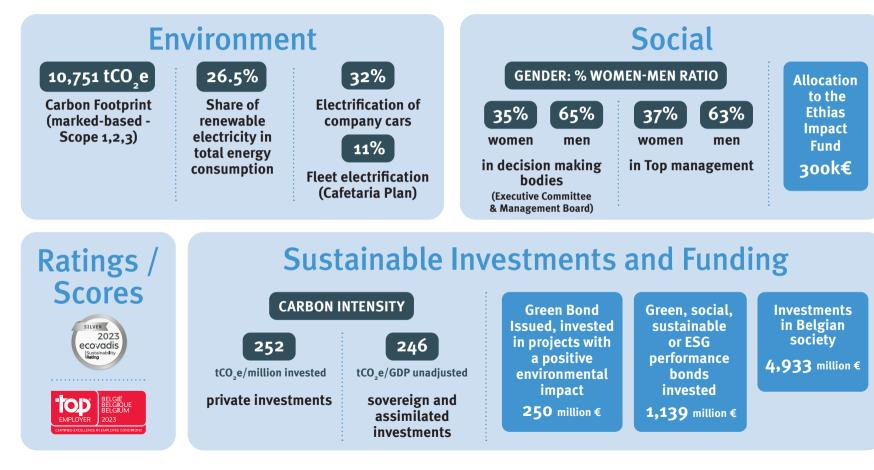
BGAAP Gross written premiums 1,705 M€ (+22% vs 2022)

IFRS Operating Life result

154 M€ (+12 M€ vs 2022)



SUSTAINABILITY INDICATORS



Ethias identity and ESG strategy



STRUCTURE GROUP LEGAL STRUCTURE



ETHIAS - RESPONSIBLE INSURER

HISTORY OF SUSTAINABILITY AT ETHIAS

2005 • Ethi Inve Code	ical • estment	2007 Equality- Diversity certificatio	2009 • Creatio on CSR tas	cation environ perforn n of a (CO2 e	mances in lin missions our v	t egic plan e with alues mission	solutions (Ethias Solutions) • Launch o plan (red emission • Trophy fo tives duri • Digital Fo	rategy: societal beyond insurance ervices / NRB) four Change Over uction of CO2 s) r our citizen initia- ing the pandemic or Youth	Trophy for so Best Brand 2 EcoVadis Silv Top Employed Signatures U Creation of R	thias Impact F tion at « De Wa ocial commitme o22 ver Medal r Certification N PSI / SBTi eGeneration M	Fund armste Week » ent	
	·										2022-2025 New Sustainability strategy	
2003 • Creation of the Joint Ethics Committee	2006 • 1st socie report/ Diversity Charter	of o foo imj	3 st measuring our carbon t print and plementation an action plan	2014 • Entry into the United Nations Global Compact • ISAE 3000 Certifi- cation for ethical financial manage- ment (Asset Management)	fundamentals	best n report • Signat «Wom	on-financial ure of the en in e» charter lippe	 2021 « Together, let's dare to be human » (Brand Purpose) Updating of the ethical investment code and adoption of the sustair able and responsible investment policy Numerous aids and actid during the Covid-19 pandemic Ethias Youth Solidarity Awards: call for project for CPAS 	 Forest Issuar Creati EcoVa Top En Emplo works First D Char'E New W Corpo 	t in One Day wi nee of Ethias' f on of Ethias Le dis Silver Med mployer Certifi byee awarenes hops Double Materia Ethi Hours in a Vellbeing Stra rate Challenge	ication ss and training with the « Climate Fres ality assessment aid of Viva for Life & De Warmste Weeł	sks »

• Eco-renovation of our Hasselt's headquarter

2022

• Signatures PBAF / BACA /

Climate Action 100 +

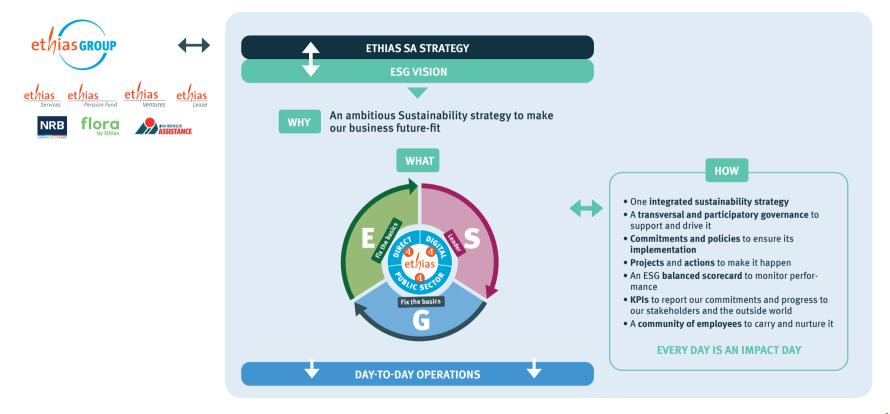
• New Sustainability Framework & new Code of Ethics for Ethias Group

ETHIAS IDENTITY AND STRATEGY

ethias

ETHIAS - RESPONSIBLE INSURER

STRENGTHENED ESG GOVERNANCE

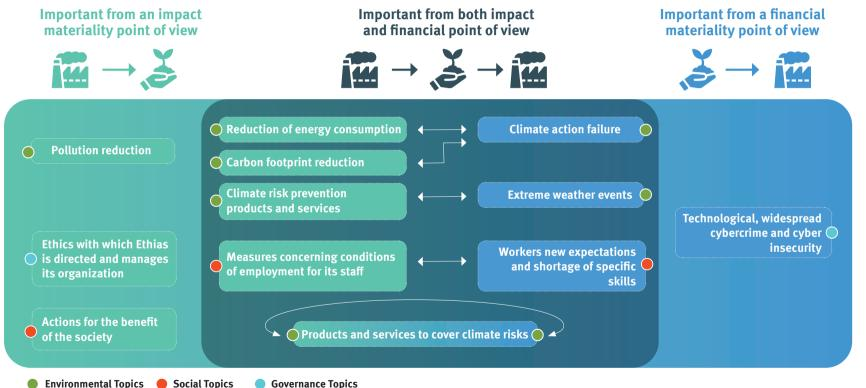


ETHIAS - RESPONSIBLE INSURER OUR 10 COMMITMENTS



ethias

ETHIAS - RESPONSIBLE INSURER DOUBLE MATERIALITY ASSESSMENT



The Double Materiality Assessment confirms the current Ethias' Sustainability Strategy which already includes actions on all material topics.

ethias

ETHIAS - RESPONSIBLE INSURER KEY AWARDS & RATINGS



- Ethias, certified Top Employer for the 2nd consecutive year
- Overall score above the sector average: **87.82%** + 4.21% compared to 2022
- 100% in two practices: « Organization & Change » and « Mission & Values »
- Practices with the strongest growth: +32.59% in
 « Diversity & inclusion » and
 +18.3% in Sustainability
 (Sustainability score = 95.63%)



Annual evaluation of our global ESG performance in four dimensions: Environment, Social & Human Rights, Ethics, Responsible Purchasing

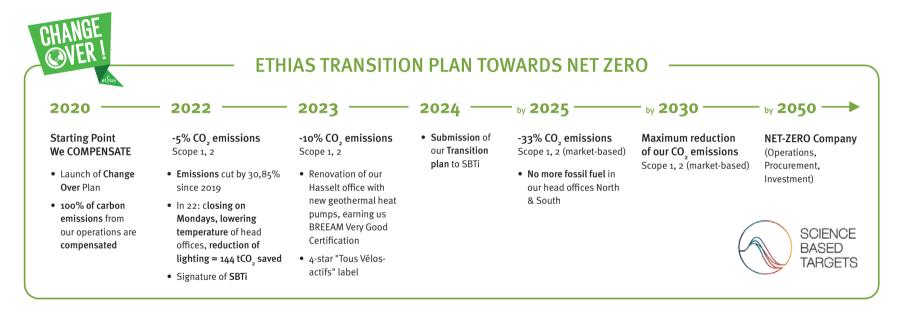
Ethias' Ambitions						
2030	Gold	Score between 67% & 74%**				
2023	Silver	Score of 60%				
2022	Silver	Score of 61%				
2021	Silver	Score of 57%				



Ethias nominated in two categories:

- Resilience, for its « Urban Data » project
- Wellbeing, for its brand new wellbeing policy

ETHIAS - RESPONSIBLE INSURER ETHIAS' JOURNEY TO NET ZERO

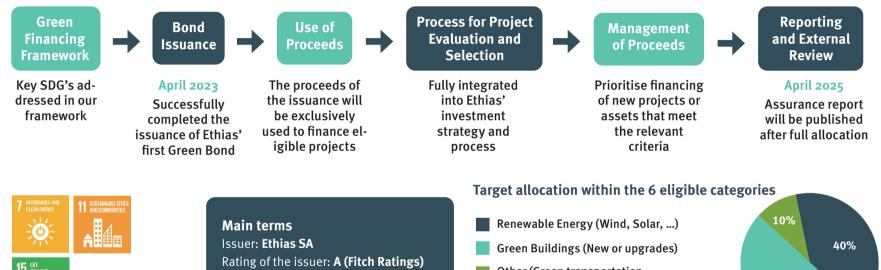


thias

ETHIAS - RESPONSIBLE INSURER ETHIAS YOUTH SOLIDARITY AWARDS 2023



ETHIAS - RESPONSIBLE INSURER GREEN BOND



15 ON LAND

Second party opinion:



Issuer: Ethias SA Rating of the issuer: A (Fitch Ratings) Rating of the bonds: BBB (Fitch Ratings) Issuance amount: EUR 250 million Type: Green 10-year bullet Solvency II Tier 2 Maturity date: 05/05/2033 Annual coupon: 6,75 %

Other (Green transportation, Energy Efficiency, Pollution Prevention and Control, Biodiversity Conservation, ...)

The target allocation is subject to change pending the full allocation in eligible investments.

50%

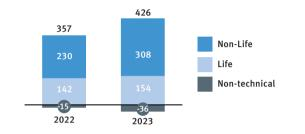
At 31/12/2023, almost all the proceeds were allocated in eligible investments. Ethias will publish a detailed interim report on the allocation and impact of its Green Bond in Q2 2024.

Financial performance IFRS*

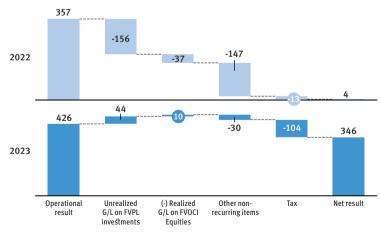
*IFRS consolidated financial statements of Ethias (defined as Ethias SA and its subsidiaries). 2022 figures restated to meet the new IFRS 9 & 17 standards applicable from 2023.



OPERATING RESULT EVOLUTION IN OPERATING RESULT* (M€)



From operating result to net result (M€)




- The operating result amounts to 426 M€ which is greater than last year (+69 M€).
 > the main contributor remains Non-Life: 308 M€
 > while the Life activity accounts for 154 M€.
- The performance in Non-Life (operating result +78 M€) benefits from very good claims charges (better than expected), no storms, premium growth and the positive impact of inflation.
- The positive evolution in Life (operating result +12 M€) is mainly due to investment contracts (explained by better margin both operating margin due to premium growth and financial margin due to financial result), while the result of insurance contracts remains stable.

• The net result increases from 4 M€ to 346 M€ mainly due to the increase in operating result, in unrealized G/L on FVPL investments (+200 M€), in realized G/L on FVOCI equities (+47 M€) and in other nonrecurring items (+117M€, mainly due to 2022 inflation impact) partially offset by the taxes (-91M€).



NET RESULT

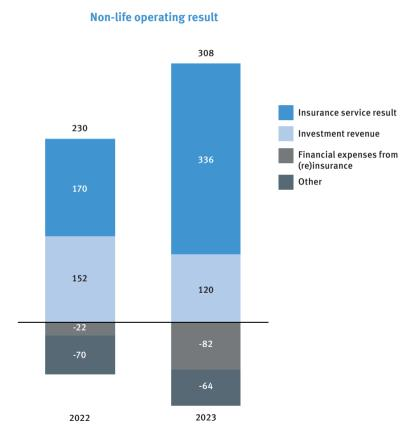
Reconciliation of net result between BGAAP & IFRS (M€)



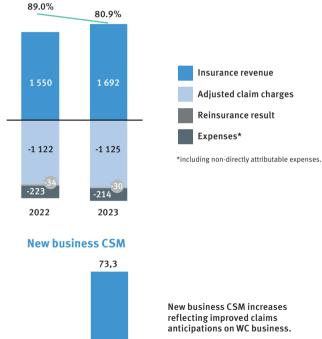
Reversal of impact is mainly due to the difference on treatment of interest rate and inflation evolution between BGAAP and IFRS



FOCUS ON NON-LIFE BUSINESS



Adjusted combined ratio



2023

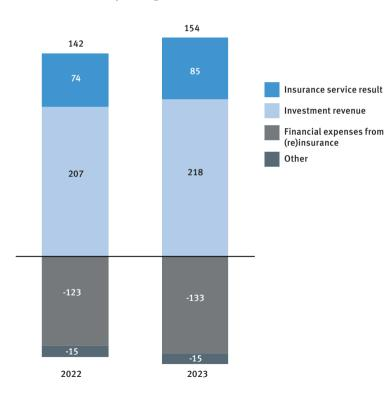
12,5

2022

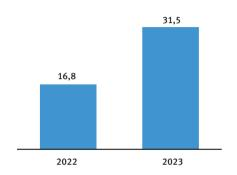
New business CSM increases reflecting improved claims anticipations on WC business.

FOCUS ON LIFE BUSINESS

Life operating result



New business CSM

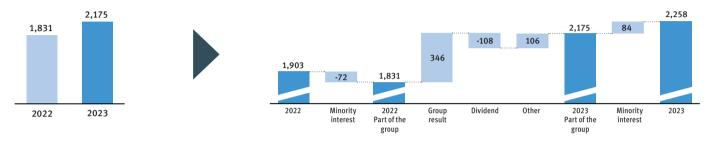


The contracts initially recognised in the year related to new business amount to +31,5M€ and is mainly composed of group insurance and savings group.



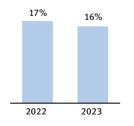
OWN FUNDS AND LEVERAGE

OWN FUNDS



- The increase in equity (part of the group) between end 2022 and end 2023 is mainly explained by the following elements:
 - > the net result of the period (+346 M€): +353 M€ from Ethias SA and -7 M€ from consolidation adjustments and subsidiaries' contribution;
 - > the dividend attributed to the shareholders (-108 M€);
 - > the change in other equity items (+106 M€): mainly the change in other equity items (+132 M€) due to IFRS adjustments on financial assets due to the decrease in interest rates partly compensated by IFRS adjustments on insurance liabilities and deferred taxes.

LEVERAGE



- The financial leverage ratio is stable.
- The own funds used in the ratio have been adjusted with the evolution of the market value of assets.



DURATION GAP

The duration gap remains within internal limits.

	Dec-2022			Dec-2023			
	Assets Duration	Liab. Duration	Duration gap	Assets Duration	Liab. Duration	Duration gap	
Life	6.99	7.46	0.61	6.93	7.90	0.26	
Non-Life	6.11	6.54	1.05	6.40	6.54	1.53	
Total with IAS 19 and Sub-loans			0.60			0.44	

- The decrease of the duration gap is mainly due to a reinforcement of the derivatives program. We managed the duration gap through derivatives.
- Ethias closed the duration gap in 2023 to protect the own funds but reopened it in the very end of the year to benefit from the interest rates decrease through derivatives and new longer investments to lock-in higher yields.
- The mitigation effects reinforced in 2023 lead the own funds to be positively exposed to an interest rate decrease in a small extent.
- The average duration gaps in both Life and Non-Life portfolios are positive.
- The duration gap including IAS 19 provisions and subordinated loans remains below 1 year (within the limits of our risk appetite).

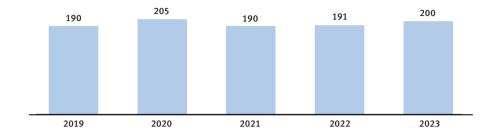


Financial performance BGAAP*

*Statutory accounts of Ethias SA



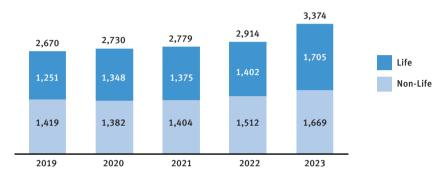
NET RESULT IN BGAAP

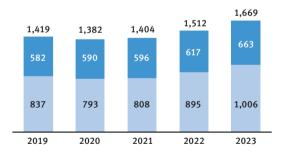


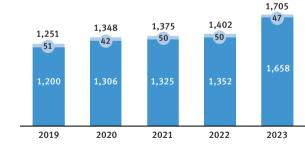
	2019	2020	2021	2022	2023
Non-Life technical result	116	167	121	173	200
o/w Technical Items	269	319	256	277	336
o/w Financial revenues	110	99	115	149	124
o/w Expenses	-263	-251	-250	-253	-261
Life technical result	103	81	102	85	94
o/w Technical Items	-347	-217	-177	-116	-104
o/w Financial revenues	479	332	319	242	245
o/w Expenses	-29	-34	-40	-41	-47
Non-technical result	-20	-25	-16	-20	-35
Taxes	-9	-18	-18	-47	-59
Net result*	190	205	190	191	200



NON-LIFE AND LIFE PREMIUMS EVOLUTION IN GROSS WRITTEN PREMIUMS (€M)







• Increase in Non-Life premiums by 10%

• +111 M€ (+12%) in Public & Corporate mainly thanks to growth in Worker's compensation (+92M€), Fire (+13 M€) partly compensated by Car (-16 M€)

Individuals

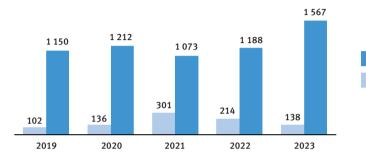
Sector

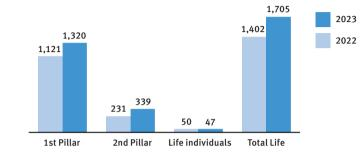
Public and Corporate

• +46 M€ (8%) in Retail coming mainly from increase in Car (+21 M€) and Fire (+16M€).

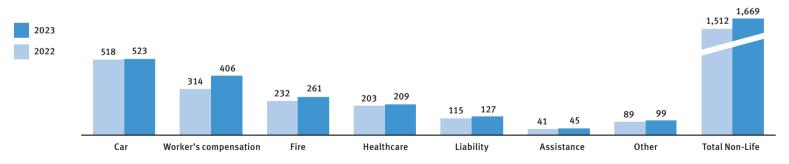
• Increase in Life premium +22% (+303 M€) mainly due to 1st pillar (+199 M€) and 2nd pillar (+107 M€)

NON-LIFE AND LIFE PREMIUMS LIFE GROSS WRITTEN PREMIUMS (€M)





LIFE GROSS WRITTEN PREMIUMS (€M)



Periodic premiums Single premiums

Significant growing premiums in Worker's compensation (+92 M€) and Fire (+29 M€); growing premiums in all other products.

thias

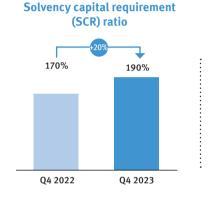
Solvency II*

* Solvency 2 annual reporting of Ethias SA solo

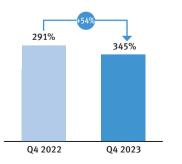


SOLVENCY RATIOS

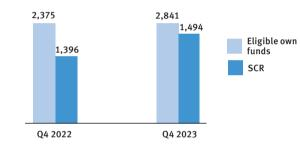
The solvency ratio reaches 190% at Q4 2023 in line with Ethias Risk Appetite target.



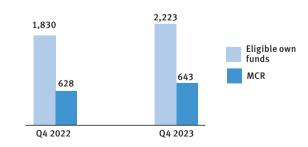
Minimum Capital Requirement (MCR) ratio



Eligible own funds for SCR coverage in M€



Eligible own funds for MCR coverage In M€



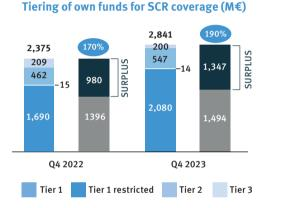
The decrease of the solvency ratio is explained by:

- +14.9% as a time and volume effect.
- +6.4% due to favourable market performance.
- +3% due to model improvements and model calibration
- +0,5% following the decrease of future inflation rates
- -3,2% due to property valuation and acquisition (increase the SCR)
- +6.2% due to exceptional movements (transfer from Br 21 to Br 23, fewer CAT events, issuance of Green Bond)
- -7.9% due to provisional dividend for 2023.

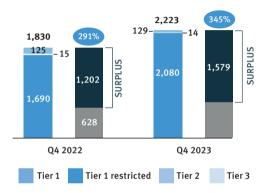


TIERING OF ELIGIBLE OWN FUNDS

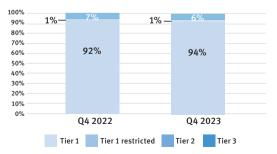
Capital requirements are covered by own funds of high quality



Tiering of own funds for MCR coverage (M€)



Quality of Solvency II Capital MCR

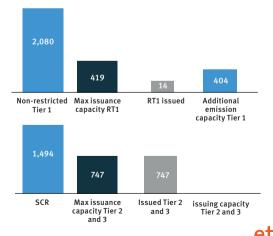


- Very high quality capital structure:
 > unrestricted Tier 1 SCR coverage > 100%
- Restricted Tier 1 and Tier 2 are subordinated loans
- Tier 3 is composed of deferred tax assets
- SCR coverage: the eligibility limit is reached for Tier 3
- MCR coverage: the eligibility limit is reached for Tier 2

Strong capital structure with high percentage of Tier 1 SCR

- Tier 1 represents 73% of own funds end 2023 **MCR**
- Tier 1 represents 92% of own funds end 2023

Issuance capacity (M€)



SOLVENCY II

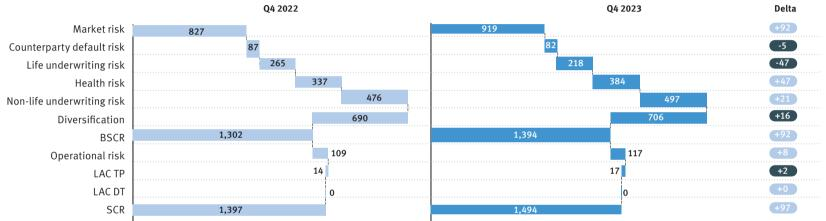
Quality of Solvency II Capital SCR



COMPOSITION OF SCR

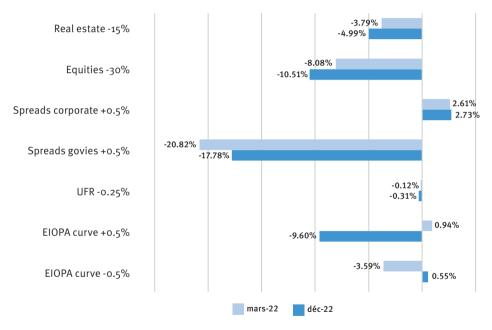
The solvency capital requirement decreased by 97 M€ in 2023

Decomposition of SCR (€M)



- Increase in market risk is mostly driven by the SCR Equity, explained by the increase of the symmetric adjustment
- Counterparty default risk decrease slightly.
- Decrease in life underwriting risk due to the decrease of interest rates and model effect on lapse mass.
- Increase in health risk due to the increase of premium exposure and model effect for premium and reserve risk .
- Increase in non-life underwriting risk due to higher exposure in cat nat risk
- Operational risk slightly increases due to the increase of premium risk
- Diversification has a higher impact due to the increase of health and non life risks.
- The loss absorbing capacity of technical provisions increases in line with the increase of the life and market risks.
- The loss absorbing capacity of deferred taxes is still null.

SOLVENCY SENSITIVITY TO MARKET FACTORS



Solvency II ratio sensitivity per scenario

The solvency level is primarily sensitive to the evolution of credit spreads and interest rates:

- An increase in **govies spreads** has a negative impact on Ethias' solvency because of the large part of government bonds in the asset portfolio, partially mitigated by an increase in the volatility adjustment that reduces the best estimate of technical provisions. The sensitivity compared to last year is reduced by the hedging program of spread locks and forward sales.
- A increase in **interest rates** affects negatively the solvency ratio, especially because of the increase of the Life UW Risk in the lapse mass scenario.

The solvency ratio is also sensitive, to a lesser extent, to other factors

- **Equities**: the sensitivity of a downward shock is higher due to the evolution of the investment portfolio towards more equity.
- A decline in **interest rates** affects positively the solvency ratio. The downward sensitivity decreases due to higher interest rates at December 2022 and the transition to lapse mass scenario.
- Real estate: the impact of a downward shock is moderate and stable.
- Ultimate forward rate (UFR): the UFR remains at 3.45% in 2023. The sensitivity remains low as a consequence of the rise of interest rates.
- Higher **corporate spreads** lead to an improvement of the solvency thanks to the over-compensating effect of the volatility adjustment (VA) on the best estimate of technical provisions. The sensitivity remains stable compared with last year.

Sensitivities based on Solvency II figures at year-end 2022 and end March 2022.

ethias

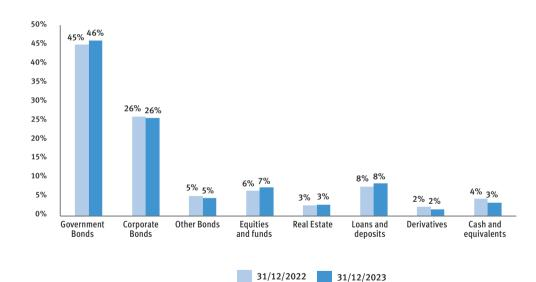
Investment portfolio* and Life reserves**

* IFRS consolidated financial statements of Ethias SA, 2022 figures restated to meet the new IFRS 9 & 17 standards applicable from 2023. ** BGAAP consolidated financial statements of Ethias SA.



INVESTMENT PORTFOLIO ASSET ALLOCATION

Investment portfolio by asset class (excluding unit-linked)



Book value in IFRS (excluding unit-linked)

Asset class (€M)	Dec-2022	Dec-2023
Government Bonds	6,814	7,037
Corporate Bonds	3,956	3,944
Other Bonds	788	702
Equities and funds	987	1,151
Real Estate	426	448
Loans and deposits	1,168	1,293
Derivatives	373	260
Cash and equivalents	678	516
Total	15,190	15,351

We continue our gradual transition to more yielding assets like Private Investments and Loans with still a major exposure to liquid assets such as Govies, Corporate Bonds and Shares.

INVESTMENT PORTFOLIO FIXED INCOME PORTFOLIO BY RATING

Market value in M€		31 December 2023							
	AAA	AA	A	BBB	<=BB	No rating	Total		
Bonds and similar securities	857	3,994	2,889	2,871	159	730	11,499		
Loans and deposits	-	21	195	63	-	938	1.217		
Receivables	-	-	0	-	-	589	589		
Cash and cash equivalents	-	-	421	-	1	94	516		
Total	857	4,015	3,505	2,934	159	2,351	13,821		

Market value in M€	31 December 2022						
	AAA	AA	А	BBB	<=BB	No rating	Total
Bonds and similar securities	842	4,051	1,996	3,478	168	717	11,252
Loans and deposits	-	19	167	58	-	835	1,079
Receivables	-	-	0	-	-	413	413
Cash and cash equivalents	-	-	531	30	0	117	678
Total	842	4,070	2,694	3,566	168	2,082	13,422

The evolution of "Bonds and similar securities" is due to reinvestments and movements in financial markets.



TECHNICAL PROVISIONS LIFE IFRS FIGURES IN M€

Mathematical reserves Life 12/2022*

In M€	Accounting reserves 12/2022	Guaranteed rate 12/2022
"First"-type products	435	2.21%
Retirement savings	392	2.57%
Other retail	197	2.72%
Retail Life	1,024	2.45%
Pillar 1	3,195	0.13%
Pillar 2	4,095	2.20%
Other Public & Corporate	58	1.92%
Public & Corporate Life	7,348	1.30%
Life branches 21 and 26	8,372	1.44%
UL - Retail	19	n/a
UL - Public & Corp	1,591	n/a
Life branch 23	1,609	n/a
Total Life	9,981	n/a

Mathematical reserves Life 12/2023*

In M€	Accounting reserves 12/2023	Guaranteed rate 12/2023	Evolution
"First"-type products	415	2.25%	-4.61%
Retirement savings	382	2.52%	-2.66%
Other retail	197	2.58%	-1.57%
Retail Life	991	2.42%	-3.28%
Pillar 1	3,071	0.27%	-3.88%
Pillar 2	3,892	2.30%	-4.95%
Other Public & Corporate	57	2.03%	-2.42%
Public & Corporate Life	7,020	1.41%	-4.47%
Life branches 21 and 26	8,010	1.53%	-4.32%
UL - Retail	24	n/a	29.04%
UL - Public & Corp	2,138	n/a	34.38%
Life branch 23	2,162	n/a	34.32%
Total Life	10,172	n/a	1.91%

Life mathematical reserves increase over 2023 (+1.91%), resulting from various movements

In guaranteed rate products:

- Retail life reserves decreased by 3.28%. On the one hand, existing reserves grow with the capitalization at the guaranteed rate, but on the other hand there is no new business in savings products, hence reserves are naturally decreasing over time.
- Life reserves in public and corporate decrease both in the first and second pillar (-4.47%).

In unit linked:

• Reserves in public and corporate increased by 34.38%.

The average guaranteed rate increased

from 1.44% to 1.53%.

Rating

RATING OVERVIEW LATEST RATING ACTIONS AND EXTRACTS FROM FITCH PRESS RELEASES

Insurer Financial Strength	А	Stable outlook
Long-Term Issuer Default Rating	A-	Stable outlook
Subordinated Debt Rating	BBB	



4 May 2023 : Fitch Revises Ethias's Outlook to Stable; Affirms at IFS 'A'

Fitch Ratings has revised Ethias SA's (Ethias) Outlooks to Stable from Positive, while affirming its Insurer Financial Strength (IFS) Rating at 'A' and Long-Term Issuer Default Rating (IDR) at 'A-'.

Ethias's ratings reflect the group's very strong capitalisation, moderate leverage, strong operating performance and strong company profile. The Outlook revision reflects Fitch's view that the combination of high inflation, subdued premium growth in Belgium and higher risk retention will weigh on Ethias's non-life earnings in 2023. As a result, we view an upgrade as unlikely over the next 12-24 months.

28 April 2023 : Fitch Rates Ethias's T2 Subordinated Green Bond 'BBB'

Fitch Ratings has assigned Ethias SA's EUR250 million issue of dated subordinated Tier 2 green notes (ISIN: BE6343437255) a 'BBB' rating. The notes are rated two notches below Ethias's Long-Term Issuer Default Rating (IDR) of 'A-', which has a Positive Outlook, comprising one notch for 'below average' recovery assumptions and one notch for 'moderate non-performance risk', in line with Fitch's notching criteria.



Appendix



ETHIAS SA CONSO - BALANCE SHEET

In thousands of €	12/2022	12/2023	Variations
ASSETS			
Assets	290 647	397 056	106 409
Intangible assets	198 695	205 255	6 560
Tangible assets	91 952	191 800	99 848
Financial assets	16 319 928	17 220 441	900 513
Investment properties	426 296	448 251	21 955
Financial assets	14 284 329	14 610 531	326 202
Investments belonging to unit-linked insurance contracts	1 609 303	2 161 659	552 356
Other Assets	1 692 684	1 722 802	30 118
Insurance assets	29 267	17 318	-11 948
Reinsurance assets	160 864	253 446	92 583
Deferred taxes	357 409	295 213	-62 196
Trade and other receivables	413 172	589 266	176 093
Cash and Cash equivalent	677 736	516 099	-161 637
Assets available for sale	13 909	0	-13 909
Other assets	40 328	51 460	11 133
TOTAL assets	18 303 260	19 340 299	1 037 039

In thousands of €	12/2022	12/2023	Variations
LIABILITIES			
Equity	1 902 884	2 258 408	355 524
Share capital	1 000 000	1 000 000	0
Reserves and retained earnings	1 447 787	1 649 511	201 724
Other items of comprehensive income	-616 944	-474 666	142 277
Non-controlling interests	72 041	83 563	11 522
Liabilities	16 400 376	17 081 891	681 516
Insurance contract liabilities	9 067 804	9 341 222	273 418
Reinsurance contract liabilities	-0	277	277
Investment contract liabilities	5 145 957	5 348 376	202 419
Financial debts	1 128 922	1 073 266	-55 656
Employee benefits	189 647	178 128	-11 520
Provisions	12 308	15 445	3 1 3 7
Trade and Other payables	548 552	754 928	206 376
Deferred taxes	20 622	19 897	-725
Liabilities related to assets held for sale	304	0	-304
Other liabilities	286 259	350 352	64 094
TOTAL liabilities	18 303 260	19 340 299	1 037 039

 \star 2022 figures restated to meet the new IFRS 9 & 17 standards applicable from 2023.

CONSOLIDATED INCOME STATEMENT

IFRS* ETHIAS SA CONSO - Results

In thousands of €	12/2022	12/2023	Variations
Insurance revenue	1 794 156	1 965 140	170 984
Insurance service expenses	-1 676 274	-1 473 246	203 028
Net expenses from reinsurance contracts held	-35 617	-73 009	-37 391
Insurance service result	82 265	418 885	336 620
Revenue from financial assets not measured at FVTPL	385 440	349 057	-36 383
Net gains from the derecognition of financial assets measured at AC	-493	-10 073	-9 581
Net gains on investments in debt securities measured at FVOCI reclassified to profit or loss on disposal	-5 564	17 940	23 503
Net gains on FVTPL investments	-384 811	302 076	686 888
Net change in investment contract liabilities	230 955	-220 801	-451 756
Amort./Depreciation of investment properties	-21 545	-14 153	7 392
Net credit impairment losses	-3 424	-25 023	-21 599
Other expenses related to investments	-16 253	-26 390	-10 138
Net investment income	184 306	372 633	188 327
Finance expenses from insurance contracts issued	-147 237	-221 278	-74 041
Finance income from reinsurance contracts held	1 770	5 866	4 096
Net insurance finance expenses	-145 467	-215 412	-69 945
NET INSURANCE AND INVESTMENT RESULT	121 104	576 105	455 001
Other operating income	433 437	507 029	73 592
Other operating charges	-497 484	-585 115	-87 631
Asset management services revenue	7 839	11 543	3 704
Finance costs	-28 290	-40 780	-12 490
NET RESULT BEFORE TAX	36 606	468 782	432 176
Income taxes	-16 762	-106 631	-89 869
NET RESULT AFTER TAX	19 844	362 152	342 307
Share of the associates in the result	-2 164	-6 431	-4 267
Net profit (loss) from discontinued operations	0	0	0
Net consolidated income	17 680	355 720	338 040
Group's share	4 383	346 261	341 878
Non-controlling interests	13 297	9 4 5 9	-3 839

.

* 2022 figures restated to meet the new IFRS 9 & 17 standards applicable from 2023.

DISCLAIMER

This document is prepared by ETHIAS NV/SA, Rue des Croisiers 24, 4000 Liège, Belgium or by any affiliated company on behalf of itself or its affiliated companies.

The information and opinions contained in this document are provided as at the date of this document and are subject to change without notice. None of Ethias or any of its affiliates assume any responsibility or obligation to update or revise such statements, regardless of whether those statements are affected by the results of new information, future events or otherwise.

This document represents current Ethias policy and intent, is subject to change and is not intended to, nor can it be relied on, to create legal relations, rights or obligations. This document is intended to provide non-exhaustive, general information.

This document does not constitute a recommendation regarding any securities/products of Ethias. This document is not, does not contain and may not be intended as an offer to purchase / to sell or a solicitation of any offer to buy any securities / products in Belgium or any other jurisdiction issued by Ethias

This document does not comprise investment advise and is not confirmation of any transaction. Readers are required to make their own independent investment decisions.

In particular, neither this document nor any other related material may be distributed or published in any jurisdiction in which it is unlawful to do so (including the US), except under circumstances that will result in compliance with any applicable laws and regulations. Persons into whose possession such documents may come must inform themselves about, and observe, any applicable restrictions on distribution. In case you intend obtaining any products from Ethias, you are obliged to inform Ethias whether you are a US Person or when you are not allowed to obtain these products in your home jurisdiction. Ethias disclaims all liability for damages and / or losses caused by transactions and or products that have been acquired in violation of the legislation of the recipient.

However, due to Ethias' internal rules, Ethias reserves the right not to offer these products to US persons. This document may contain or incorporate by reference public information not separately reviewed, approved or endorsed by Ethias. Ethias exercises the greatest care when choosing his sources of information and passing this information. Nevertheless errors or omissions in those sources or processes cannot be excluded a priori. Accordingly, no representation, warranty or undertaking, express or implied, is made and no responsibility or liability is accepted by Ethias as to the fairness, accuracy, reasonableness or completeness of such information.

This document may contain statements about future events and expectations that are forward looking statements. Readers are cautioned that forward-looking statements include known and unknown risk and are subject to significant business, economic and competitive uncertainties and contingencies, many of which are beyond the control of Ethias. None of the future projections, expectations, estimates or prospects in this document should be taken as forecasts or promises nor should they be taken as implying any indication, assurance or guarantee that the assumptions on which such future projections, expectations, estimates or prospect are correct or exhaustive or, in the case of assumptions, fully stated in the document. As a result, neither Ethias nor any other person assumes any responsibility in that respect.

This document or any part of it may not be reproduced, distributed or published without the prior written consent of Ethias. All rights reserved.

ANNUAL RESULTS 2023

INVESTOR RELATIONS Website: www.ethias.be/investors

